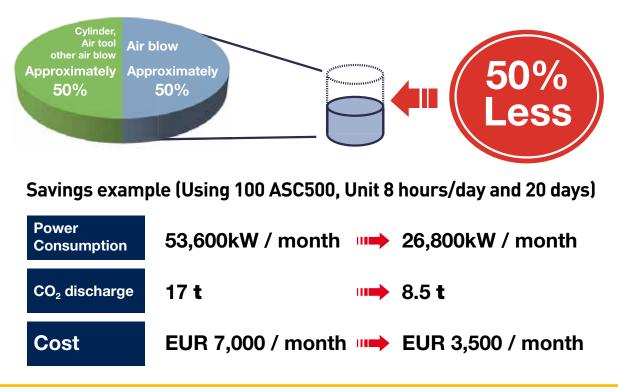
# **Air Saver Unit ASC/ASV Series**

An easy solution to your environmental protection efforts! The air saving unit contributes to power savings and CO2 reduction.




The air Saver Unit can reduce air consumption by up to 50% and improves blow efficiency in air blow applications.





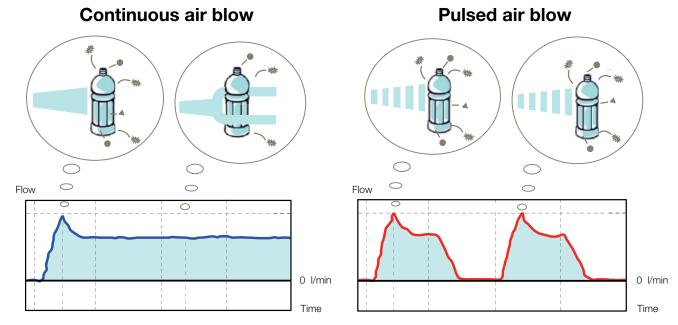
### PDE2600PNUK Parker Pneumatic

# **Air Saver Unit**



# Pulsed air by Air Saver Unit reduces air consumption.

The Air saver unit is a valve that converts a continuous air blow to a pulsed air blow without the need for any other external control. Air is blown with a series of ON and OFF pulses. When the blow is OFF, there is no air consumption. This is how the air saver unit contributes to reduction in air consumption.



Compared to continuous air blow, the pulsed air blow hits the work repeatedly, improving the efficiency of the air blow.



When an air saver unit is used, several positive effects can be expected. Air blow accounts for almost 50% of all compressed air used in plants. The air saver unit with a switching valve technology for air blow. Can reduce air consumption by up to 50% !

- Large reductions in plant air consumption.
- Savings in plant compressor power consumption.
- Reduction in plant CO<sub>2</sub> emissions.
- Big contribution to energy-saving activities.

#### **Operating information**

	ASV200	ASV2000	ASV5000	ASV13000	ASV15000	ASC500	ASO500	
Function		Normally open						
Fluid	Non lubricated air							
Flow I/min (ANR) (at 5 bar)	150	2000	5000	13000	15000	450	450	
Port size (BSPP)	M5	3/8	1/2	1"	1 1/4"	1/8	1/8	
Operating temperature	-5 to +50° C							
Pressure range (bar)	3 - 8		0	2 - 7	2 - 5			
Pilot air supply (bar)	3 - 8	3 - 8					nternal pilot	
Blow		Pulse blow Pulse,					ntinuous blow	
Rated voltage (V)	Electrical power is not necessary DO					C 24 V		
Power consumption (W)	-					1.2 W		
Grade of Insulation	- JIS						grade E	
Permissible voltage fluctuation	- ±					10 %		
Wiring	- e-CON standard					ard 4 pole socke		

(1) In case of using the Unit under 5°C, complete dry air by air dryer shall be supplied to prevent from freezing.

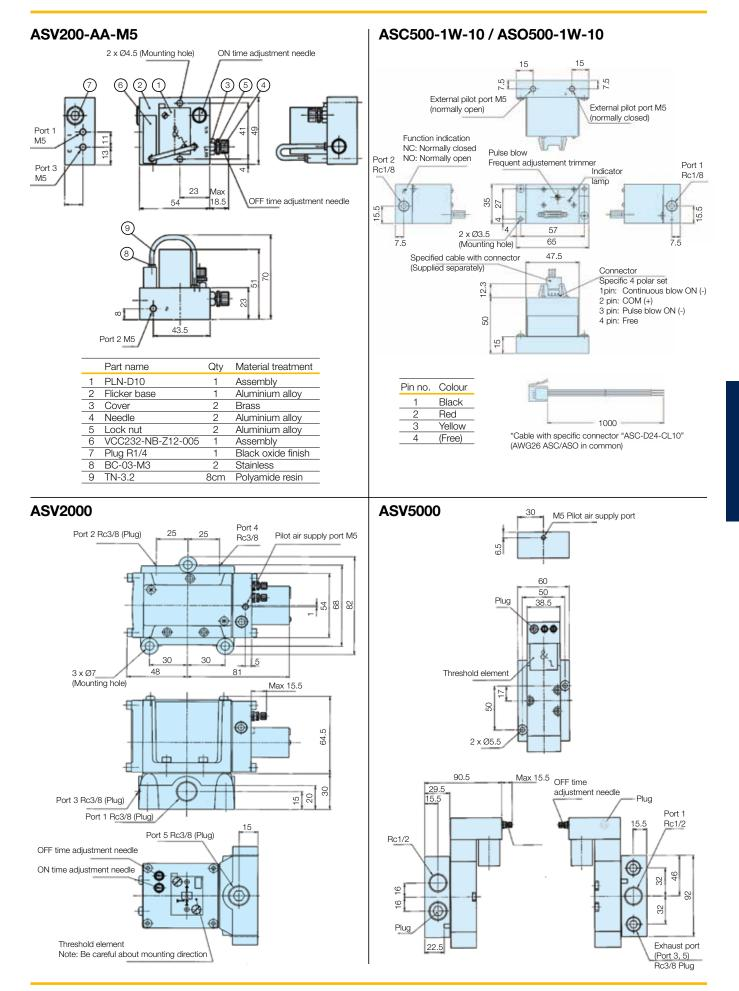
(2) Please note that supply air for port 1 should be more than 2 bar.

(3) Please note that supply air for port 1 should be more than 3 bar.

# Order key

	WP	AS	V	2000 -	AA	-	17		
			╘┱┥						
Gre	Grease		Type / Flow rate		Port Size				
Bla	Blank Standard grease		200	2-position, internal air pilot /		M5	M5 (ASV200 only)		
WP	WP Petrolatum grease (for painting applications.)			200 liter/min		10	BSPP 1/8 (ASC/O500 only)		
			500	2-position, single solenoid /		17	BSPP 3/8 (ASV2000 only)		
				500 liter/min		21	BSPP 1/2 (ASV5000 only)		
Sei	ries		2000	000 2-position, external air pilot /		34	BSPP 1 (ASV13000 only)		
AS	AS Air Saver Unit			2000 liter/min		42	BSPP 1 1/4 (ASV15000 only)		
			5000	5000 2-position, external air pilot /		Operation / Voltage			
Ор	Operation method / Function		5000 liter/min			· · · · · · · · · · · · · · · · · · ·			
V	Pneumatic operated	ed 🔤		2-position, extrenal air pilot /		2000, 5000, ASV13000 and 15000)			
-	Normally Closed.		13000	13000 liter/min					
С	Electrical actuated. Normal Close. (ASC500 only)		15000	2-position, external air pilot /					
0	Electrical actuated. Normal Open. (ASO500 only)			15000 liter/min	<b>Note:</b> Cable with e-CON connector (Model No. ASC-D24-CL10) will be ordered separately.				

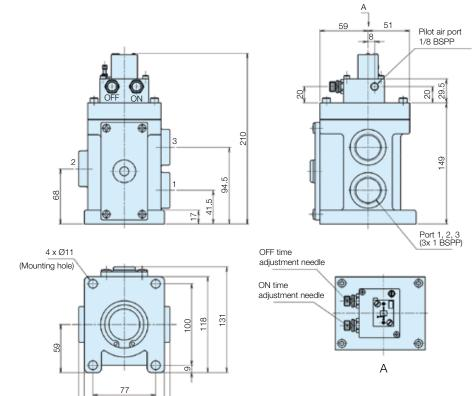




-Parker

Parker Hannifin Corporation Pneumatic Division - Europe

# ASV13000\_AA\_34



98 112

#### ASV15000\_AA\_42

